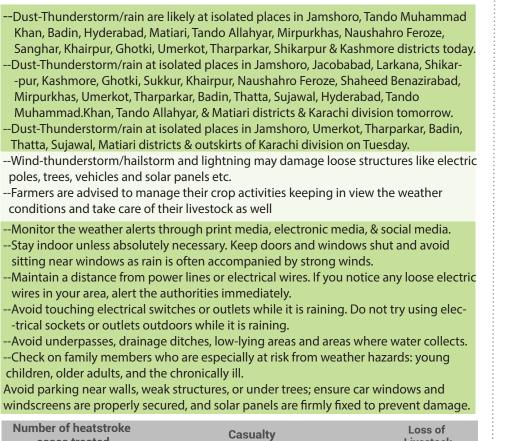
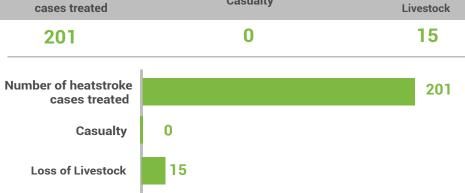


PROVINCIAL DISASTER MANAGEMENT AUTHORITY Government of Sindh Situation Report for heatwave 2025

as of 05 May 2025

DUST-THUNDERSTORM/ RAIN LIKELY TO OCCUR







hamr		

tta 👘 👘 Badin

ujawal

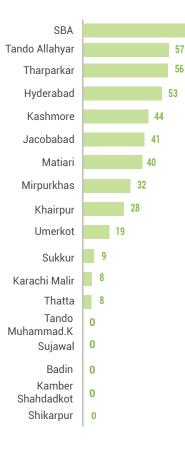
DIVISION	KARACHI	HYDERABAD	SUKKUR	SHAHEED BENAZIR ABAD	LARKANA	MIRPUR KHAS	TOTAL
Heat Stroke Camps by Govt.	8	158	37	122	85	107	517



122

District wise Heat Stroke Camps established By Government of Sindh

Government of Sindh



Heat Stroke Report (Period Covered 1500 hrs 14-04-2025 - 1500 hrs 05-05-2025)

201			42 last 48 Hrs Number of heatstroke cases treated					O Casualty				15 Loss of Livestock			
Total Number of heatstroke cases treated															
			Number of heatstroke cases treated			Casualty (if any)			Loss of Livestock						
Sr#	Division	District	Male	Female	Children	Total	Male	Female	Children	Total	Goat/ Sheep	Buffalo/ Cow	Camel	Other Animals	
1	Karachi	Karachi Malir	0	0	0	0	0	0	0	0	0	0	0	0	
2		Hyderabad*	0	0	0	0	0	0	0	0	0	1	0	0	
3		Matiari*	1	0	2	3	0	0	0	0	0	0	0	0	
4		Tando Allahyar*	6	4	0	10	0	0	0	0	0	0	0	0	
5	Hyderabad	ТМК*	0	0	0	0	0	0	0	0	0	0	0	0	
6		Thatta*	0	0	0	0	0	0	0	0	0	0	0	0	
7		Sujawal*	0	0	0	0	0	0	0	0	0	0	0	0	
8		Badin*	0	0	0	0	0	0	0	0	0	0	0	0	
9	Sukkur	Sukkur*	0	0	0	0	0	0	0	0	2	1	0	0	
10		Khairpur*	10	3	1	14	0	0	0	0	4	0	0	0	
11	Shaheed	Shaheed Benazirabad*	114	59	1	174	0	0	0	0	0	0	0	0	
12	Benazirabad*	Naushahro Feroze	0	0	0	0	0	0	0	0	0	0	0	0	
13		Kamber Shahdadkot*	0	0	0	0	0	0	0	0	0	0	0	0	
14	Larkana	Shikarpur	0	0	0	0	0	0	0	0	0	0	0	0	
15		Kashmore*	0	0	0	0	0	0	0	0	0	0	0	0	
16		Jacobabad	0	0	0	0	0	0	0	0	0	0	0	0	
17	Mirpurkhas	Mirpurkhas*	0	0	0	0	0	0	0	0	0	0	0	0	
18		Umerkot*	0	0	0	0	0	0	0	0	0	0	0	0	
19		Tharparkar*	0	0	0	0	0	0	0	0	7	0	0	0	
		Total	131	66	4	201	0	0	0	0	13	2	0	0	